LOCAL ENVIRONMENTAL HEALTH UPDATE QUARTERLY STATEWIDE EH WEBINAR Monday, dec 17 – 10 Am

Thanks for joining us. We will be starting shortly

Tips:

- Please mute your phone/computer mic unless needed
- Type questions or comments in the Q&A area





Local Environmental Health Update Quarterly Statewide EH Webinar IDPH Iowa Department of Public Health

- I. Welcome
- II. Burden of Occupational Injury in Iowa-Kathy Leinenkugel
- III. IDPH Environmental Health Updates
- IV. Updates from our Partners
- Department of Inspections and Appeals
- Department of Natural Resources
- State Hygienic Laboratory
- IEHA Professional Development Committee
- V. Q & A/Open Discussion-Local Environmental Health



BURDEN OF **OCCUPATIONAL** INJURY IN IOWA

KATHY LEINENKUGEL EHS QUARTERLY CALL DECEMBER 17, 2018

BACKGROUND



The Burden of Injury in Iowa December 2008 Data from 2002-2006



lowa Department of Public Health Promoting and Protecting the Bealth of Iowans



2008 FIRST REPORT

- IDPH Office of Disability, Injury Prevention
- UI Injury Prevention Research Center (IPRC)
- 2002-2006 data
 - Hospital Discharge
 - Trauma Registry
 - ED

Main Report County-level Data

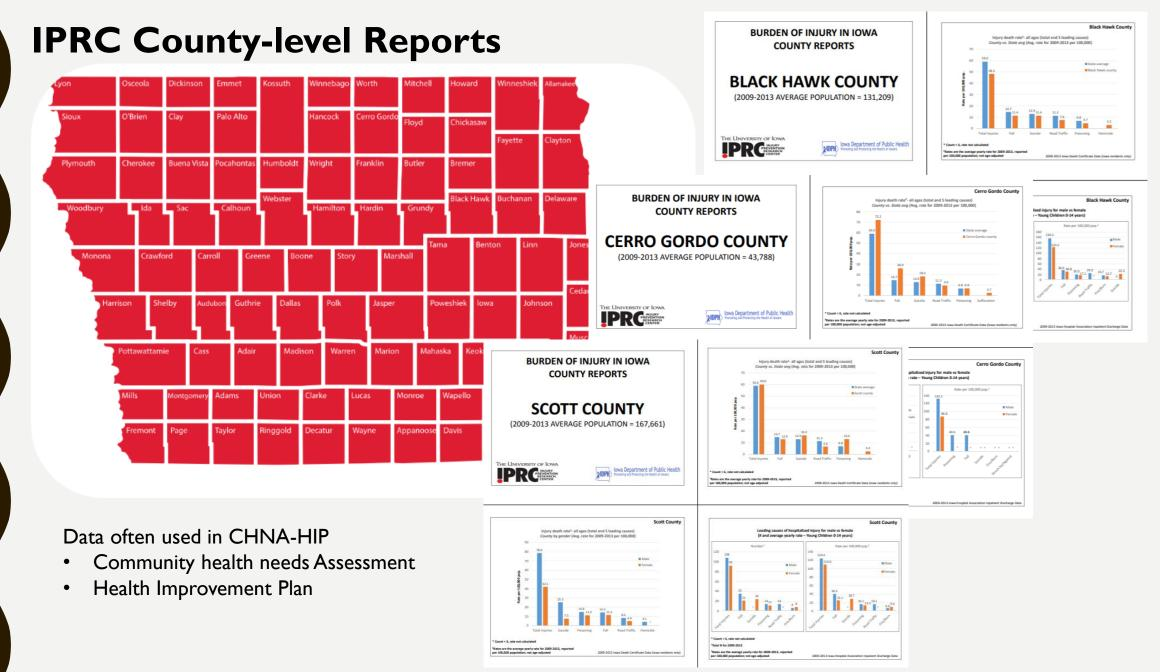
2015 UPDATE REPORT (STARTED)

- IDPH Office of Disability, Injury Prevention
- UI Injury Prevention Research Center (IPRC)
- IDPH Occupational Health & Safety Surveillance Program (OHSSP)
- 2009-2013 data
 - Hospital Discharge
 - Trauma Registry
 - OHI (OH Sub-report)

Main Report County-level Data OH Sub-report

WE HAD IT ALL PLANNED OUT.....






https://www.public-health.uiowa.edu/iprc/resources/burden-of-injury-in-ia/

IDPH OHSSP



Summary Report: Feb 2018

Full Report: Oct 2018



FIND IT ON THE WEB.....

- Go to idph.lowa.gov
- Use the A-Z Index option
- Search for "occupational" or scroll down to "Occupational Health & Safety Surveillance"

OR

• Google Search for IDPH OHSSP

https://idph.iowa.gov/Environmental-Health-Services/Occupational-Health-and-Safety-Surveillance

Once you are at the web page look for:

- Burden of Occupational Injury in Iowa, 2009-2013 Summary Report, Oct 2018 rev PDF
 - University of Iowa Injury Prevention Research Center Burden of Injury county-level data
- Burden of Occupational Injury in Iowa, 2009-2013 Full Report PDF

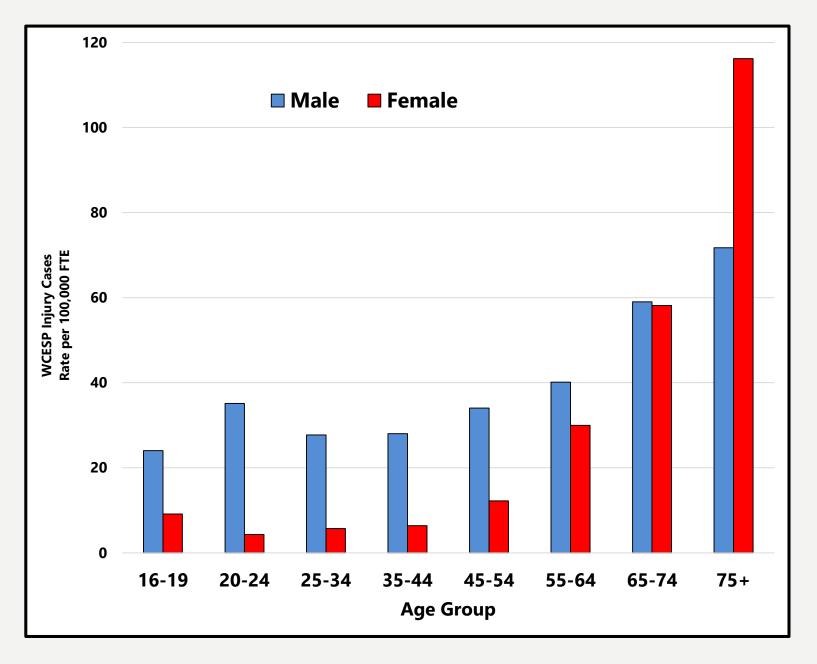
SOME KEY FINDINGS 2009-2013

Hospital inpatient workers' comp charges: \$78 million

Admitting Diagnosis	5-Year Total Injuries	Median Cost	5-Year Total Hospital Costs
Crushing	65	\$28,142	\$3,170,084
Blood Vessels	5	\$27,206	\$275,628
Fractures	1149	\$26,706	\$49,112,304
Dislocations	18	\$24,598	\$603,325
Internal	170	\$19,350	\$7,226,112
Burns	125	\$18,566	\$8,518,325
Other, Unspecified	130	\$18,496	\$4,227,059
Sprains & Strains	59	\$17,022	\$1,243,922
Amputations	29	\$15,846	\$1,075,382
Open Wounds	109	\$14,793	\$2,190,297
Contusion, Superficial	22	\$9,378	\$273,122
Total	1881	\$24,047	\$77,915,560

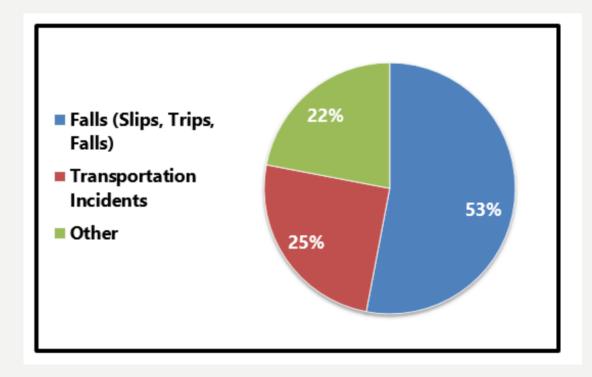
Workers 75+ average hospitalized injury rate: 88/100,000

Rate for Women 75+: 116/100,000

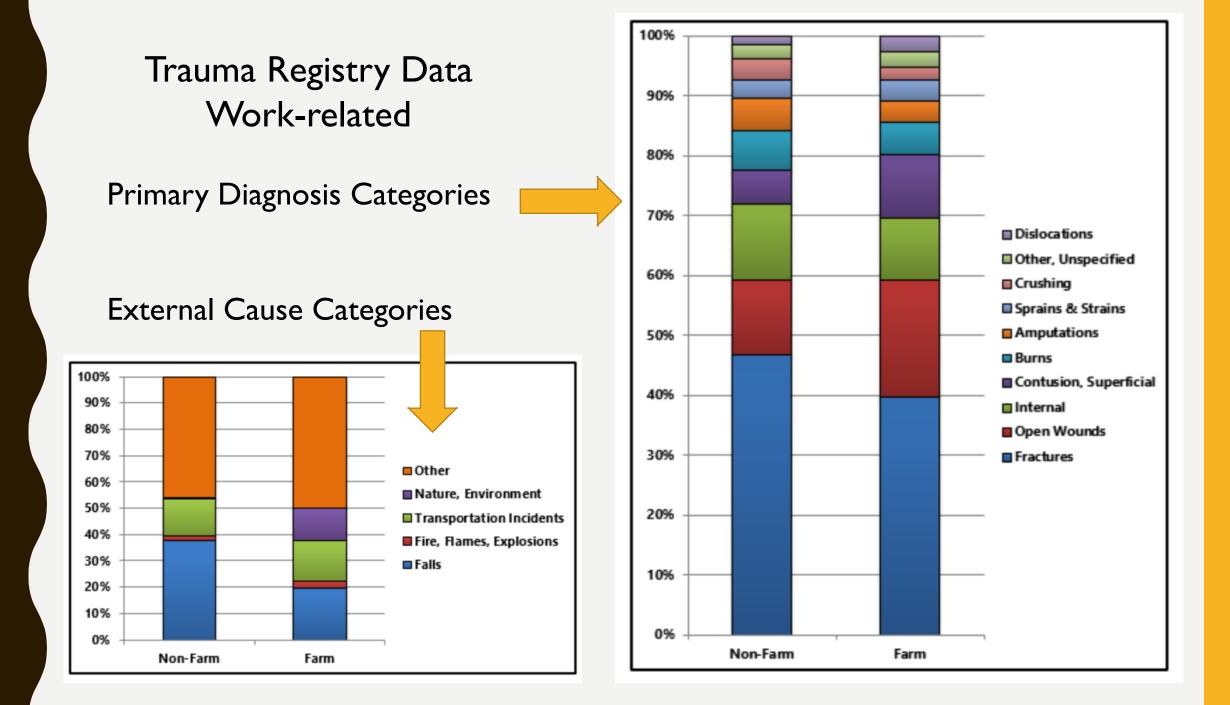


Traumatic Brain Injuries

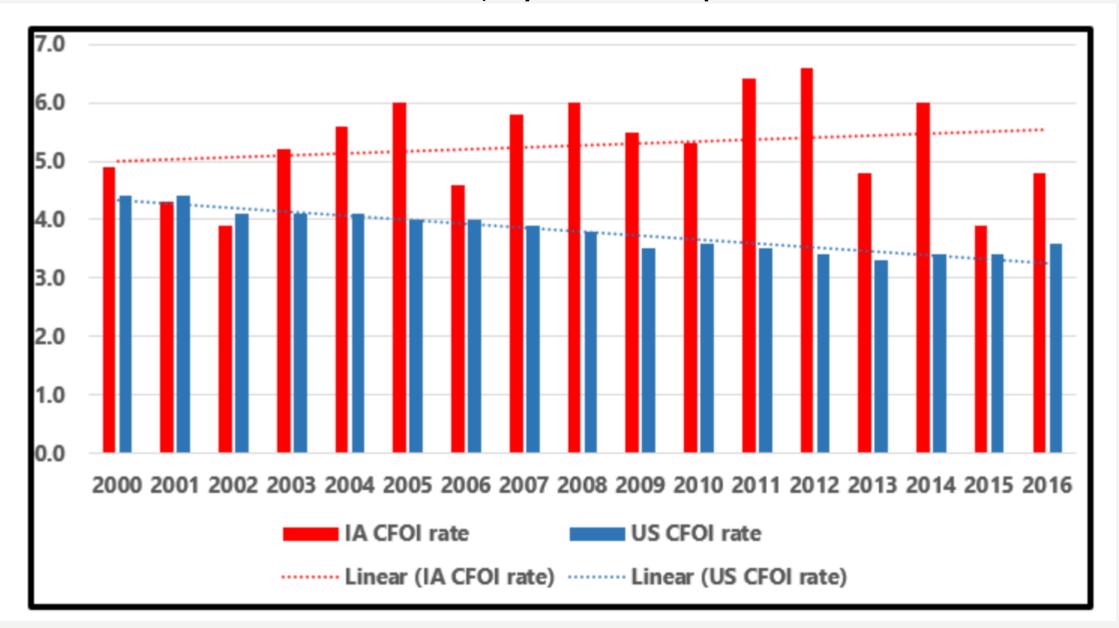
144 Hospitalized TBI – Workers' Comp



Admitting Diagnosis	5-Year Total	Percent of Injuries (%)	5-Year Total Cost	Percent of Costs (%)
ТВІ	144	7.7	\$8,635,998	11.1
Non-TBI	1737	92.3	\$69,279,550	88.9
Total	1881	100	\$77,915,548	100

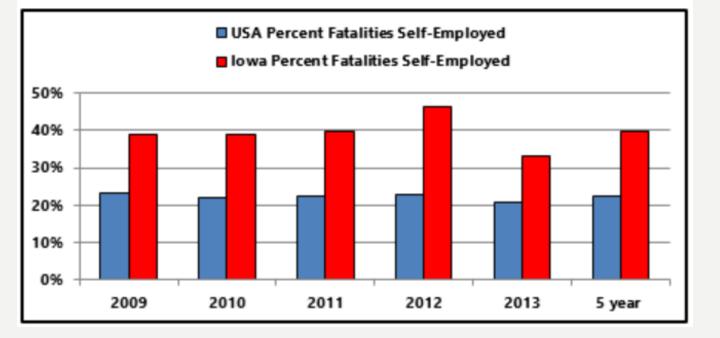


Iowa work-related fatal injury rates compared to the US rates

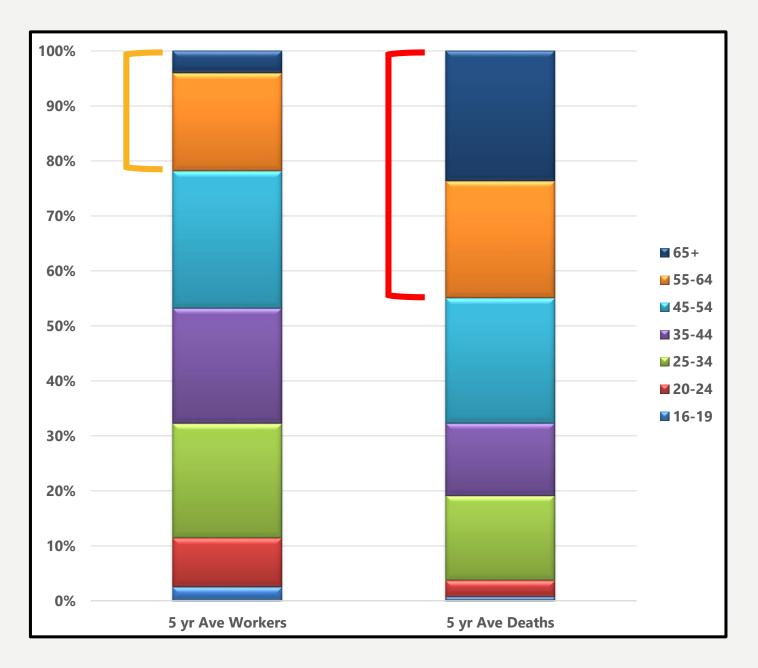


Self-employed
workers in Iowa
were almost twice
as likely to die
from a fatal injury
than self-employed
workers in the US
as a whole

USA	2009	2010	2011	2012	2013	5 year
Wage and salary workers*	3488	3651	3642	3571	3635	17987
Self-employed**	1063	1039	1051	1057	950	5160
Percent Fatalities Self- Employed	23%	22%	22%	23%	21%	22%
lowa	2009	2010	2011	2012	2013	5 year
Wage and salary workers*	49	47	56	52	48	252
Self-employed**	31	30	37	45	24	167



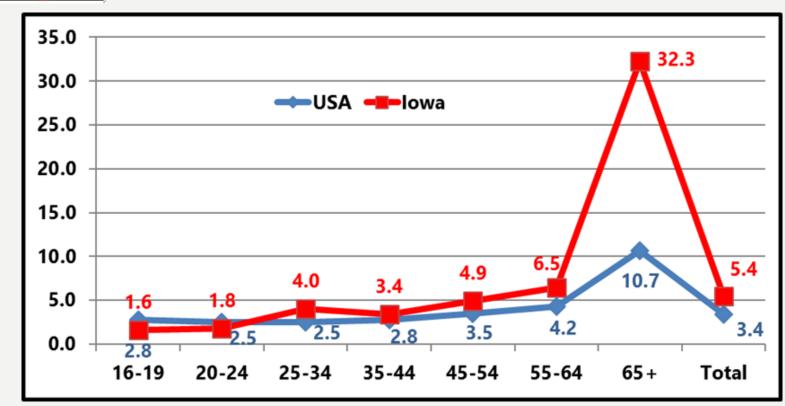
lowa workers 55 years of age or older made up 22% of the workforce, but almost 38% of the fatalities.

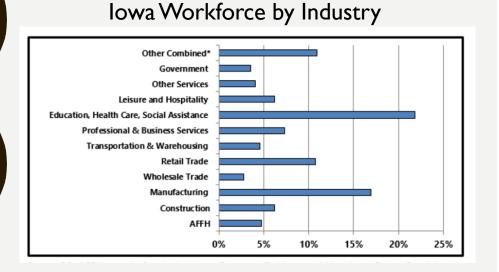


Workers by Age Range	% of USA Workforce	% of Iowa Workforce
16-19	2%	2%
20-24	8%	9%
25-34	22%	21%
35-44	23%	21%
45-54	25%	25%
55-64	16%	18%
65+	4%	4%

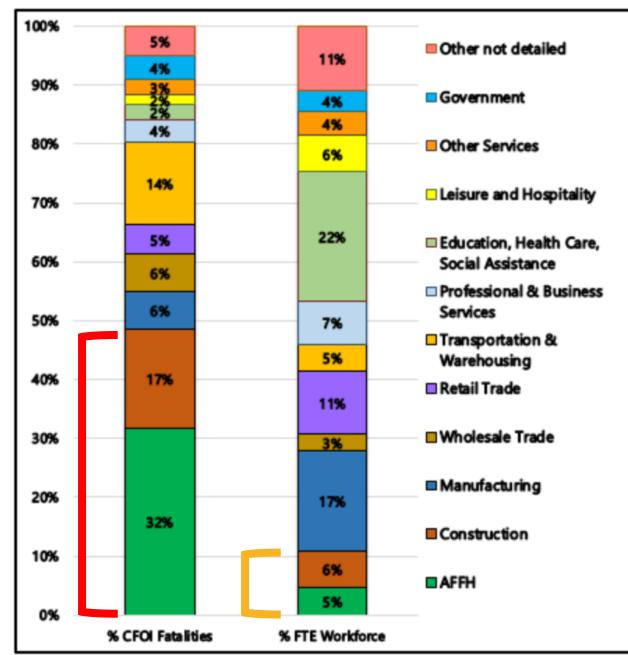
IA workers 65+ fatal occupational injury rate: 32.3/100,000

US workers 65+ rate: 10.7/100,000





I 1% of the Iowa workforce had 49% of the work-related fatalities





AUGUST 28-30, 2018 BOONE, IOWA

Using the data to drive program outreach & activities















QUESTIONS?

Kathy Leinenkugel <u>Kathy.Leinenkugel@idph.iowa.gov</u> 515-281-4930 idph.iowa.gov

Occupational Health & Safety Surveillance Adult Lead Surveillance



Local Environmental Health Update Quarterly Statewide EH Webinar

I. Welcome

- II. Burden of Occupational Injury in Iowa-Kathy Leinenkugel
- III. IDPH Environmental Health Updates
- IV. Updates from our Partners
- Department of Inspections and Appeals
- Department of Natural Resources
- State Hygienic Laboratory
- IEHA Professional Development Committee
- V. Q & A/Open Discussion-Local Environmental Health

We wish you a safe, happy, and healthy holiday season! The EHS Bureau



