Gambling Treatment

IPN PG OP Treatment Lead TA Call February 20, 2020



IPN PG OP Treatment Lead TA Call

Welcome!



- ZOOM Interface
- Muting Audio/Video
 - Microphone/Audio/Video icons
 - Headset is best if joining by computer and not using phone
- Chat Questions Welcomed!
- Will be Recorded



AGENDA

- Problem Gambling Enrollment Data
- DG-SPS Guidance
- SUD Admission Gambling Addiction
- New Service Community Outreach
- PG Treatment Resources
- Q & A



Problem Gambling Enrollment Data



IGTP Monthly Census 2018 2018 2018 2018 2018 2018 | 2018 | 2018 | 2018 | 2018 | 2018 | 2018 | 2019 | 2019 | 2019 | 2019 | 2019 2019 2019 2019 2019 2019 2019 2019 2020 Reporting Agencies —PG Tx Patients

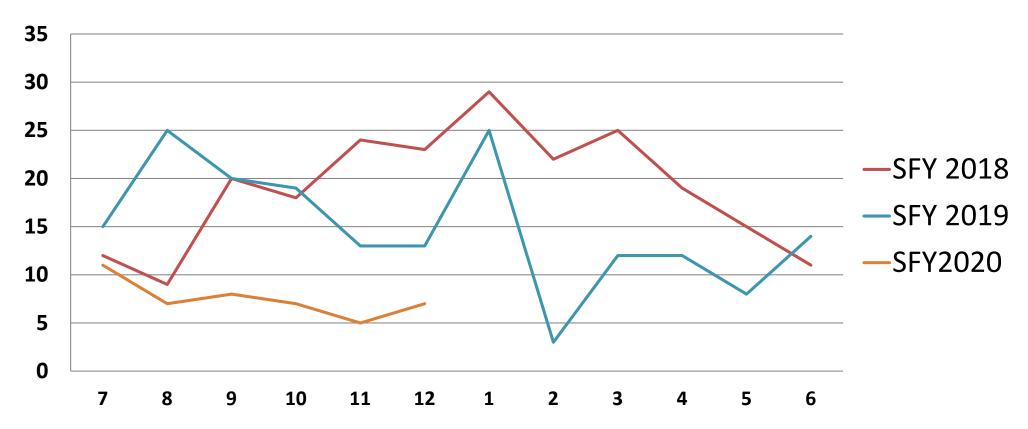


Placement Screenings



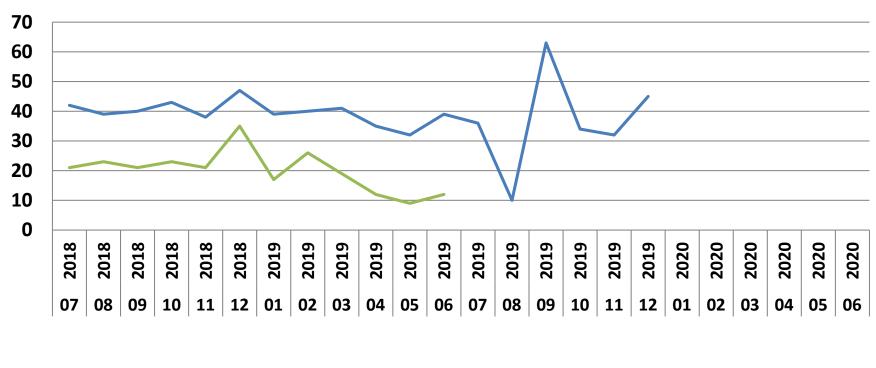


Admissions





Your Life Iowa Gambling Referrals







IPN Service Areas Census Comparison

- Jan 2018 Jan 2019
- Jan 2019 Jan 2020

Sorvice Area				
Service Area	Jan '18- Jan '19	Jan '19 - Jan '20	Change	Change %
None	2	8	6	300%
Service Area 01	18	3	-15	-83%
Service Area 02	18	16	-2	-11%
Service Area 03	2	3	1	50%
Service Area 04	29	16	-13	-45%
Service Area 05	3	5	2	67%
Service Area 06	15	18	3	20%
Service Area 07	5	4	-1	-20%
Service Area 08	30	13	-17	-57%
Service Area 09	52	26	-26	-50%
Service Area 10	52	9	-43	-83%
Service Area 11	32	16	-16	-50%
Service Area 12	6	7	1	17%
Service Area 13	7	1	-6	-86%
Service Area 14	53	13	-40	-75%
Service Area 15	2	2	0	0%
Service Area 16	23	9	-14	-61%
Service Area 17	16	6	-10	-63%
Service Area 18	54	37	-17	-31%
Service Area 19	359	14	-345	-96%
Total	773	225	-548	-71%



IPN Service Areas

Admission Comparison

- CY 2018
- CY 2019

Service Area	CY 2018	CY 2019	CY 2020	Change	Change %
None	1	4	1	3	300%
Service Area 01	5	2	0	-3	-60%
Service Area 02	9	11	0	2	22%
Service Area 03	1	0	0	-1	-100%
Service Area 04	15	5	1	-10	-67%
Service Area 05	2	4	0	2	100%
Service Area 06	10	10	1	0	0%
Service Area 07	2	3	0	1	50%
Service Area 08	14	9	1	-5	-36%
Service Area 09	18	12	0	-6	-33%
Service Area 10	11	7	0	-4	-36%
Service Area 11	18	13	1	-5	-28%
Service Area 12	3	6	0	3	100%
Service Area 13	1	0	0	-1	-100%
Service Area 14	30	6	0	-24	-80%
Service Area 15	1	1	0	0	0%
Service Area 16	14	1	0	-13	-93%
Service Area 17	13	1	0	-12	-92%
Service Area 18	25	10	1	-15	-60%
Service Area 19	33	14	0	-19	-58%
Total	226	119	6	-107	-47%





- SBIRT is an integrated, evidence-based approach that offers providers the tools to effectively and efficiently screen individuals for risky substance use and problem gambling
- SBIRT stands for Screening, Brief Intervention and Referral to Treatment and refers to the following processes:
 - Screening: Universal screening for quickly assessing use and severity of substance use and problem gambling.
 - Brief Intervention: Brief motivational and awareness-raising intervention given to individuals determined to be at risk for problematic substance use and gambling.
 - Referral to Treatment: Referrals to specialty care for individuals at high risk for a substance use or problem gambling disorder.



- A service historically offered as part of the SBIRT process has been Brief Treatment.
 Although Brief Treatment can be a referred service, it is now funded as SBIRT (Early Intervention for July-August).
- **SBIRT** services are to be provided by substance use and problem gambling treatment providers in a variety of locations outside of a treatment center.
 - Examples include primary care settings, schools, and casinos.



- DG-SPS (Disordered Gambler SBIRT Pre-Screen and Screen)
 - May be used in the SUD Treatment setting to identify patients whose gambling may be causing problems
 - Not a billable activity under the IPN
 - SBIRT may be billed for a positive DG-SPS, and Brief Intervention and/or a Referral To Treatment is provided.
 - SBIRT activities may not supplant Licensed
 SUD Treatment Hour requirements.



- DG-SPS Tracking and Reporting
 - Number of DG-SPS conducted
 - Number of Positive Screens
 - Number provided Brief Intervention
 - Number provided Brief Intervention and Referral to Treatment
 - Number of PG Placement Screenings
 - Number of PG Admissions



DG-SPS/I-SMART
IPN Providers
1/1/2019-1/31/2020

	Recommendation									
		ng Brief ention	Gambling Brief Intervention and Referral to Gambling Treatment		Negative		Screening and Feedback			
Agency	Total Distinct Clients	Total Screens	Total Distinct Clients	Total Screens	Total Distinct	Total Screens	Total Distinct	Total Screens	Total Distinct Clients	Total Screens
ADDS			1	1	1	1	2	2	4	4
ASAC			3	3					3	3
CADS	2	2	13	13	3	3			18	18
CFR	3	3	11	11	1	1	4	4	19	19
Compass Pointe			1	1					1	1
New Opportunities			1	1					1	1
Prelude			1	1					1	1
SIEDA	2	2	2	2	2	2	1	1	7	7
SATUCI			4	4					4	4
ZION	5	5	3	3					8	8
Total	12	12	40	40	7	7	7	7	66	66



SUD Admission Data Gambling Addiction



Gambling Admission Disconnect?

CY 2019

- 329 SUD Admissions list Gambling Addiction
- 119 Gambling Admissions

January 2020

- 21 SUD Admissions list Gambling Addiction
- 6 Gambling Admissions

SUD Admissions & Gambling Addiction Reported

Agency Name	Admissions
Action Now, Crossroads MHC	2
Alcohol and Drug Dependency Services of SE Iowa	15
Area Substance Abuse Council	28
CADS	49
Community and Family Resources	31
Heartland Family Service	14
House of Mercy	25
Jackson Recovery Centers, Inc.	29
New Opportunities	3
Northeast Iowa Behavioral Health, Inc.	2
Pathways Behavioral Services	20
Prairie Ridge	33
Prelude Behavioral Services	27
Sieda Behavioral Health and Treatment Services	4
Substance Abuse Services Center (SASC)	15
Substance Abuse Treatment Unit of Central Iowa	12
United Community Services Inc.	8
Zion Recovery Services	12
Total	329



New PG Treatment Service Community Outreach

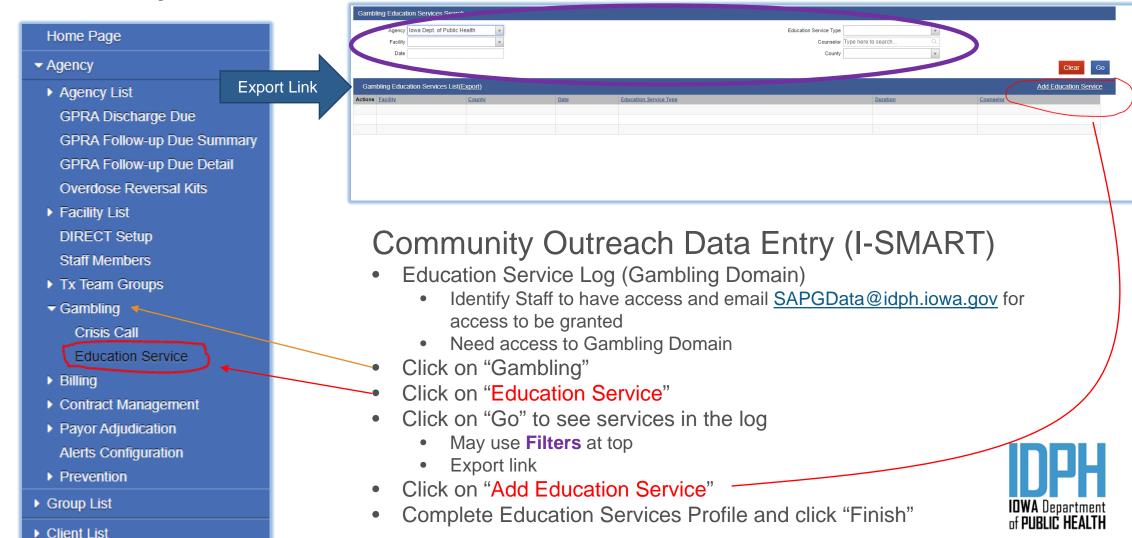


New Service Community Outreach

- Amended Contracts will allow for use of PG treatment funds for Community Outreach
- Contractors may conduct, support, and participate in collaboration and community outreach activities that establish the contractor as a primary treatment resource for substance use and problem gambling in the Service Area and statewide.
 - Presentations, Meeting Attendance, Referral Network Building
- Travel Time may be included in the duration reported for the activity (must be documented in the Service Note)
- Gambling Education Services Log will be used to report and document Community Outreach activities.



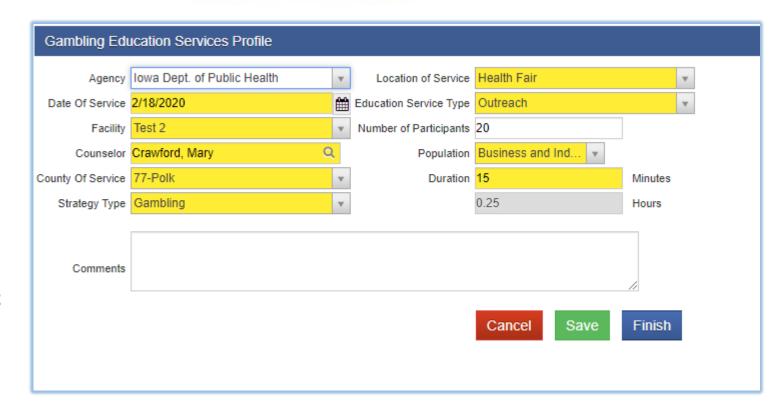
Community Outreach



Community Outreach

Gambling Education Services Profile

- Date of Service
- Facility
- Counselor
- County
- Strategy Type = Gambling
- Location
- Education Service Type = Outreach
- Number of Participants = Required but not "hard yellow"
- Population
- Duration = 30, 60, 90, etc. (I-SMART Defaults to "15")
- Comments = Please include the following
 - Description of Activity
 - Outcome of Activity
 - Plan if applicable





New Service Community Outreach

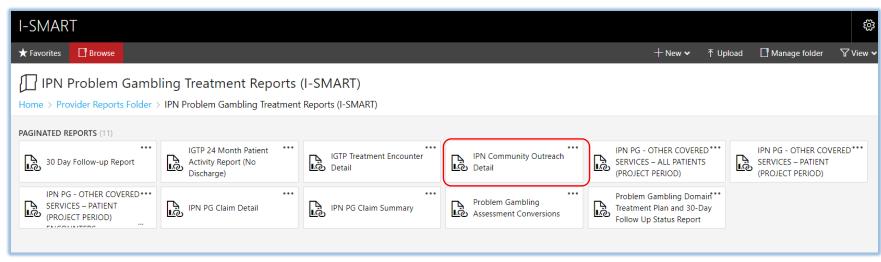
Monitoring, Reporting & Claims

- Education Services Export option
 - Filters can be used to see a specific month
 - Date Field example: 01/01/2020:01/31/2020
 - Downloads in Excel
- SSRS Report
 - IPN Problem Gambling Treatment Reports (I-SMART) Folder
 - IPN Community Outreach Detail
 - Use to see detail and errors
 - Unit Error = Duration not an increments of "30"
 - Participant Field Blank Error = Participant field does not have a value.
 - Provides claim amount for the month (Top Box above detail)



New Service Community Outreach

SSRS Report: IPN Community Outreach Detail







PG Treatment Resources



Choices: A Guide to Understanding and Changing Problem Gambling Behavior

A self-help manual for problem gamblers **CHOICES** IDPH Inva Department of Public Health 1-800-BETS OFF

PG Treatment Resources



1-800-BETS OFF/YLI Clearinghouse Order Form

PG Treatment Resources

https://idph.iowa.gov/igtp/treatment

- Clinician Resources
- Financial Tools
- IGTP Data Entry
 - I-SMART Problem Gambling Domain Training (December 2018)
- Screening Tools
 - DG-SPS (Disordered Gambler SBIRT Pre-Screen and Screen)
- Workbooks and Activities
- Treatment Tools Spanish
 - https://idph.iowa.gov/igtp/treatment/spanish



Reminder

- Eligibility The following may be taken into consideration:
 - Burden of gambling related debt reduces the patient income to or below 200% of the Federal Poverty Level
 - Patient is without other financial resources to pay for the problem gambling treatment service(s)
- No patient should be denied services due to financial concerns.



Next Steps

- IDPH has reviewed and will be returning submitted utilization plans and clarification on the requested PG Data submitted last week (Thank you!)
- Contract Amendments coming to reduce problem gambling treatment budgets.
 - \$260,000 reductions taken for July-December underutilization.
 - Reductions on for programs that underutilized
- Potential Statewide Media campaign
 - March June
 - Local Tagging will be available
 - More information to come
- Regional PG Tx TA Meetings
 - More information to come!



Homework

- SUD "Gambling Addiction"
 - IDPH will provide each program with listing of patients from January 2019 through January 2020
 - What did we miss & what can we learn
- Increase Program Enrollments
 - DG-SPS "NIATx Project"
 - Number
 - Positive Screens
 - Referred
 - Admitted
- Community Outreach
 - Develop Plan
 - Implement Plan
 - Provide Summary for next call on Outcomes



Homework

- Ensure all PG Treatment Data is entered into I-SMART
- Ensure 100% of PG Treatment Funds for are expended
 - No Worries . . . If treatment enrollments increase, and funds are short, let us know!
- Report back on Next Call: March 27, 2020
 3-4:30



Questions?



Eric Preuss

IPN Problem Gambling Treatment Lead eric.preuss@idph.iowa.gov
515.281.8802

